

22-23 Climate Survey for Students

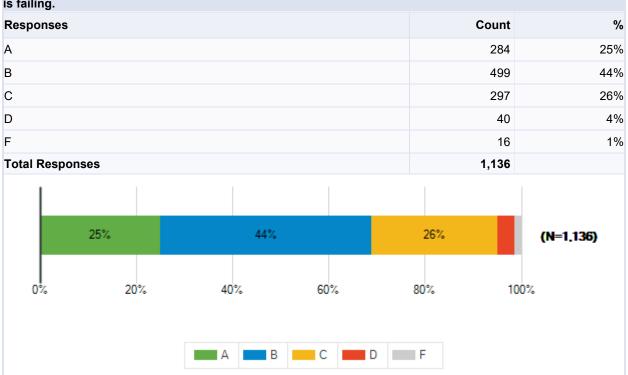
Survey Results

Leaman Junior High

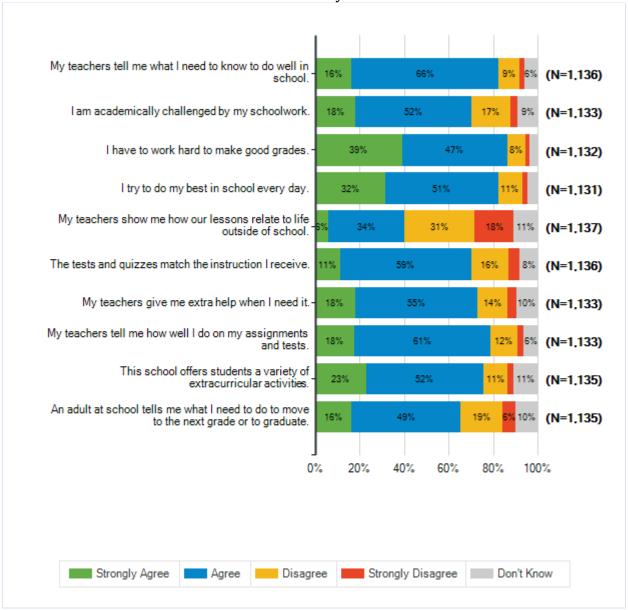
Lamar Consolidated ISD February 1 - March 21, 2023



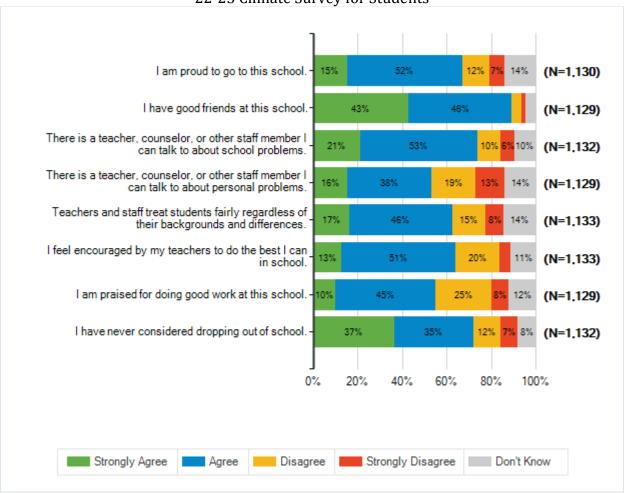
Students receive grades of A, B, C, D or F to report the quality of their work. What grade would you give the overall quality of the education at your school? On this scale, A represents outstanding, C is average and F is failing.



&r	bsp						
Нс	w strongly do you agree or d	lisagree wit	h each of th	e following sta	atements?		
		Strongly Agree	Agree	Disagree	Strongly Disagree	Don't Know	Total Responses
	My teachers tell me what I	187	751	105	26	67	
(a)	need to know to do well in school.	16%	66%	9%	2%	6%	1,136
	I am academically challenged	208	588	197	35	105	
(b)	by my schoolwork.	18%	52%	17%	3%	9%	1,133
	I have to want hand to make	444	533	92	20	43	
(c)	I have to work hard to make good grades.	39%	47%	8%	2%	4%	1,132
	I true to do mue boot in cobool	357	572	122	26	54	
(d)	I try to do my best in school every day.	32%	51%	11%	2%	5%	1,131
	My teachers show me how	70	387	357	200	123	
(e)	our lessons relate to life outside of school.	6%	34%	31%	18%	11%	1,137
	The tests and quizzes match	130	668	187	56	95	
(f)	The tests and quizzes match the instruction I receive.	11%	59%	16%	5%	8%	1,136
	Musta a have aire was auton	204	624	153	42	110	
(g)	My teachers give me extra help when I need it.	18%	55%	14%	4%	10%	1,133
	My teachers tell me how well	202	688	140	30	73	
(h)	I do on my assignments and tests.	18%	61%	12%	3%	6%	1,133
	This school offers students a	261	595	123	32	124	
(i)	variety of extracurricular activities.	23%	52%	11%	3%	11%	1,135
	An adult at school tells me	187	555	214	67	112	
(j)	what I need to do to move to the next grade or to graduate.	16%	49%	19%	6%	10%	1,135



&n	ıbsp						
Но	w strongly do you agree or d	isagree wit	h each of th	e following st	atements?		
		Strongly Agree	Agree	Disagree	Strongly Disagree	Don't Know	Total Responses
	I am proud to go to this	173	584	137	76	160	
(a)	school.	15%	52%	12%	7%	14%	1,130
	、I have good friends at this	485	523	47	20	54	
(b)	school.	43%	46%	4%	2%	5%	1,129
	There is a teacher, counselor,	239	598	118	67	110	
(c)	or other staff member I can talk to about school problems.	21%	53%	10%	6%	10%	1,132
	There is a teacher, counselor, or other staff member I can	177	425	219	150	158	
(d)	talk to about personal problems.	16%	38%	19%	13%	14%	1,129
	Teachers and staff treat students fairly regardless of	187	522	169	93	162	
(e)	their backgrounds and differences.	17%	46%	15%	8%	14%	1,133
	I feel encouraged by my	144	581	223	56	129	
(f)	teachers to do the best I can in school.	13%	51%	20%	5%	11%	1,133
	Lam project for doing good	115	507	282	87	138	
(g)	I am praised for doing good work at this school.	10%	45%	25%	8%	12%	1,129
	I have never considered	414	400	141	84	93	
(h)	dropping out of school.	37%	35%	12%	7%	8%	1,132

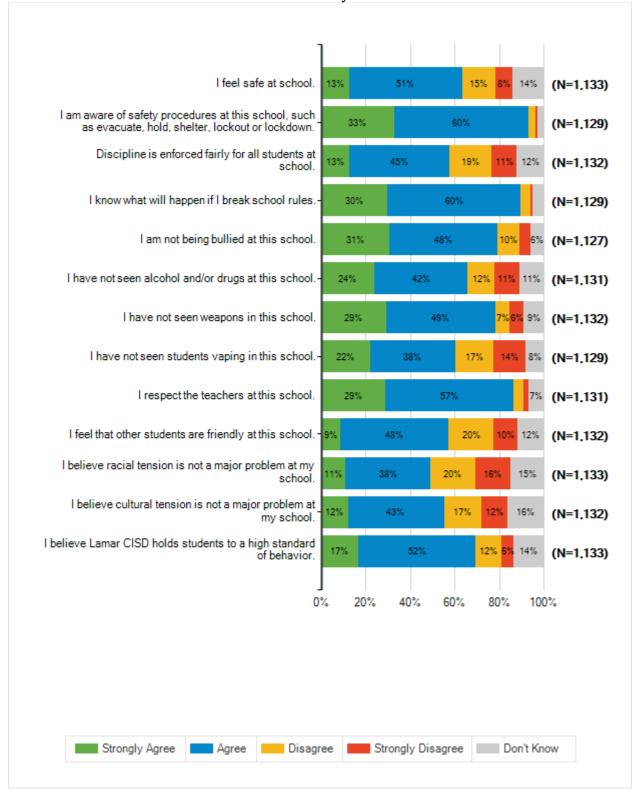


&r	ıbsp						
Hc	ow strongly do you agree or d	isagree with	n each of the	e following st	atements?		
		Strongly Agree	Agree	Disagree	Strongly Disagree	Don't Know	Total Response
	I receive support that	92	588	205	44	203	
a)	addresses my individual needs.	8%	52%	18%	4%	18%	1,132
	I receive the support I need to	177	641	160	44	112	
b)	prepare for the next grade level/life after high school.	16%	57%	14%	4%	10%	1,134
	My teacher(s) is/are available	142	693	151	25	125	
c)	when needed.	13%	61%	13%	2%	11%	1,136
		185	541	215	77	117	
d)	I adapt to changes easily.	16%	48%	19%	7%	10%	1,135
		135	545	229	125	98	
(e)	I handle frustrations well.	12%	48%	20%	11%	9%	1,132
	I can complete all my	170	567	237	78	84	
(f)	assignments in a timely manner.	15%	50%	21%	7%	7%	1,136
	I receive support that addres	ses my indivi	dual needs	3% 529	. 1	8% 18% ((N=1,132)
	I receive the support I ne grade le	ed to prepare vel/life after h	for the next iigh school.	16%	57%	14% 10%	(N=1,134)
	My teacher(s) is/are	e available wh	en needed	13%	61%	13% 11% ((N=1,136)
	I	adapt to chan	iges easily	16%	48%	19% 7% 10%	(N=1,135)
		l handle frustr	ations well	12% 48	% 2	20% 11% 9% ((N=1,132)
	I can complete all my assignr	ments in a time	ely manner	15%	50%	21% 7% 7% ((N=1,136)
] 0%	s 20% 4	40% 60%	80% 100%	,
	Strongly Agree	Agree	Disagre	e Strong	gly Disagree	Don't Knov	v

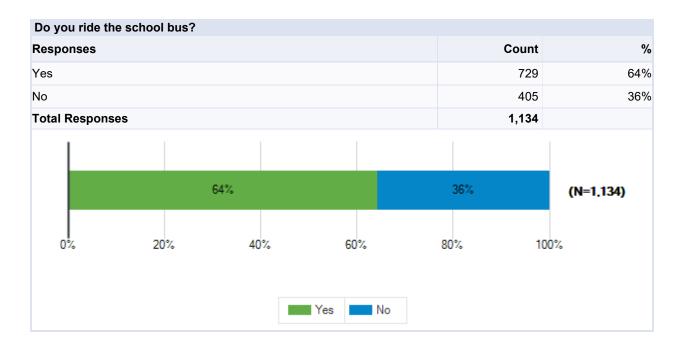
&r	nbsp									
Нс	How strongly do you agree or disagree with each of the following statements?									
		Strongly Agree	Agree	Disagree	Strongly Disagree	Don't Know	Total Responses			
	A principal, teacher, guidance counselor, or college &	0	0	0	0	0				
(a)	career facilitator has given me advice on how to apply for scholarships.	0%	0%	0%	0%	0%	0			
	A principal, teacher, guidance counselor, or college & career facilitator has given	0	0	0	0	0				
(b)		0%	0%	0%	0%	0%	0			
	A principal, teacher, guidance counselor, or college &	0	0	0	0	0				
(c)	career facilitator has explored post-high school career and education paths with me.	0%	0%	0%	0%	0%	0			
	TI	here were n	o response	es to this qu	estion.					

How strongly do you agree or disagree with each of the following statements? Strongly Strongly Total Agree Disagree **Don't Know** Responses Agree Disagree 428 618 49 13 25 My parents/guardians ask me about my day at school. 1,133 38% 55% 4% 1% 2% 180 540 240 64 111 My parents/guardians (b) participate in school activities 1,135 16% 48% 21% 6% 10% with me. My parents/guardians 200 500 174 44 216 (c) communicate with my teachers about how I am 1,134 18% 44% 15% 4% 19% doing in school. My parents/guardians or 393 586 68 35 53 other family members help 1,135 me with my homework if I 35% 52% 6% 3% 5% ask. My parents/guardians ask me about my day at school. -38% 55% (N=1,133)My parents/guardians participate in school activities 48% **6%** 10% (N=1,135)with me. My parents/guardians communicate with my teachers 44% 19% (N=1,134) about how I am doing in school. My parents/guardians or other family members help me 35% (N=1,135) with my homework if I ask. 0% 20% 40% 60% 80% 100% Strongly Agree Strongly Disagree Don't Know Agree Disagree

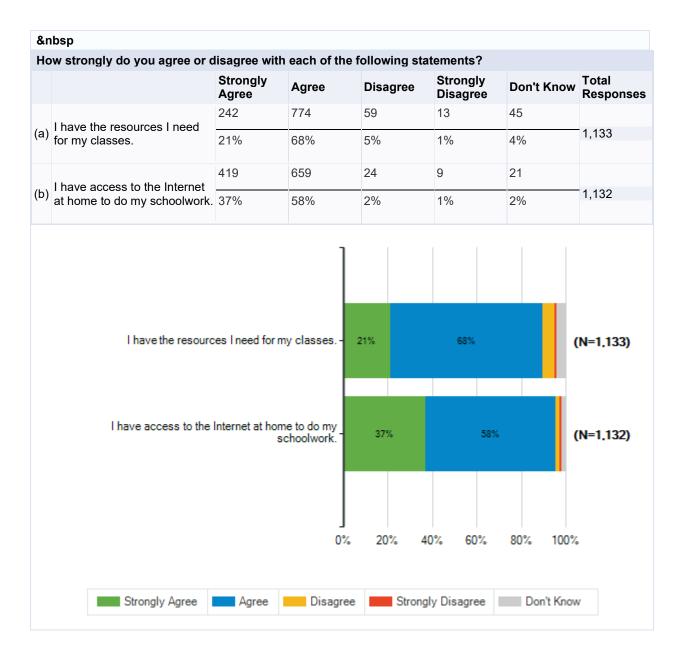
	bsp				_		
Но	w strongly do you agree or d	isagree with Strongly Agree	Agree	e following sta	Strongly Disagree	Don't Know	Total Responses
		145	573	170	86	159	Посропосо
(a)	I feel safe at school.	13%	51%	15%	8%	14%	1,133
	I am aware of safety procedures at this school,	373	677	36	12	31	
(b)	such as evacuate, hold, shelter, lockout or lockdown.	33%	60%	3%	1%	3%	1,129
	D I	145	506	217	127	137	
(c)	Discipline is enforced fairly for all students at school.	13%	45%	19%	11%	12%	1,132
	I know what will bannon if I	337	675	51	7	59	
(d)	I know what will happen if I break school rules.	30%	60%	5%	1%	5%	1,129
	Lam not being bullied at this	347	546	109	57	68	
(e)	I am not being bullied at this school.	31%	48%	10%	5%	6%	1,127
	I have not seen alcohol	274	472	136	123	126	1,131
(f)	and/or drugs at this school.	24%	42%	12%	11%	11%	
	I have not seen weapons in	333	551	76	70	102	
(g)	this school.	29%	49%	7%	6%	9%	1,132
	I have not seen students	250	432	192	161	94	
(h)	vaping in this school.	22%	38%	17%	14%	8%	1,129
	I respect the teachers at this	329	648	52	24	78	
(i)	school.	29%	57%	5%	2%	7%	1,131
	1 f 4 4 - 4 4 4	101	547	230	118	136	
(j)	I feel that other students are friendly at this school.	9%	48%	20%	10%	12%	1,132
	I believe racial tension is not	127	431	226	179	170	
(k)	a major problem at my school.	11%	38%	20%	16%	15%	1,133
	I believe cultural tension is	138	487	188	136	183	
(I)	not a major problem at my school.	12%	43%	17%	12%	16%	1,132
	I believe Lamar CISD holds	193	592	132	63	153	
(m)	students to a high standard of behavior.	17%	52%	12%	6%	14%	1,133

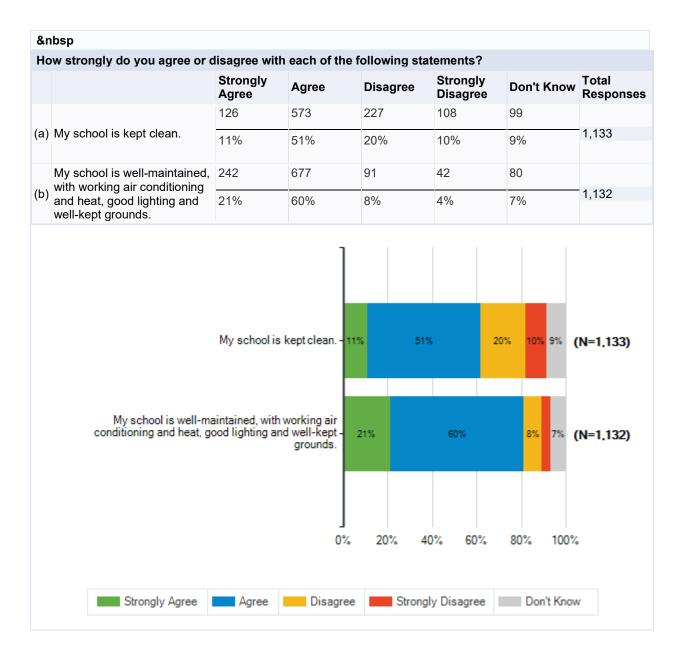


Dи	llying						_
		Strongly Agree	Agree	Disagree	Strongly Disagree	Don't Know	Total Responses
	If I tell a teacher or other adult that someone is bullying me,	197	541	129	59	207	
a)		17%	48%	11%	5%	18%	1,133
	Students here make it clear	96	346	302	215	169	
b)	that bullying is not tolerated.	9%	31%	27%	19%	15%	1,128
	Teachers here make it clear	276	591	108	42	116	
(c)	that bullying is not tolerated.	24%	52%	10%	4%	10%	1,133
	If I tell a teacher or oth bullying me, that person v	ner adult that will do someth	someone is ing to help.	17%	48% 11	18% (N=1,133)
	bullying me, that person v	will do someth	ning to help. T	17%	48% 11	18% (N=1.133)
	If I tell a teacher or oth bullying me, that person v Students here make it	will do someth	ning to help.	17% % 31%	48% 11 27%	· ·	N=1.133) N=1.128)
	bullying me, that person v	will do someth	ning to help. The state of the			19% 15% (
	bullying me, that person v Students here make it	will do someth	llying is not tolerated.	% 31%	27%	19% 15% (N=1,128)
	bullying me, that person v Students here make it	will do someth	llying is not tolerated.	% 31% 24%	27%	19% 15% (N=1.128) N=1.133)
	bullying me, that person v Students here make it	will do someth	llying is not tolerated.	% 31% 24%	27%	19% 15% (N=1.128) N=1.133)



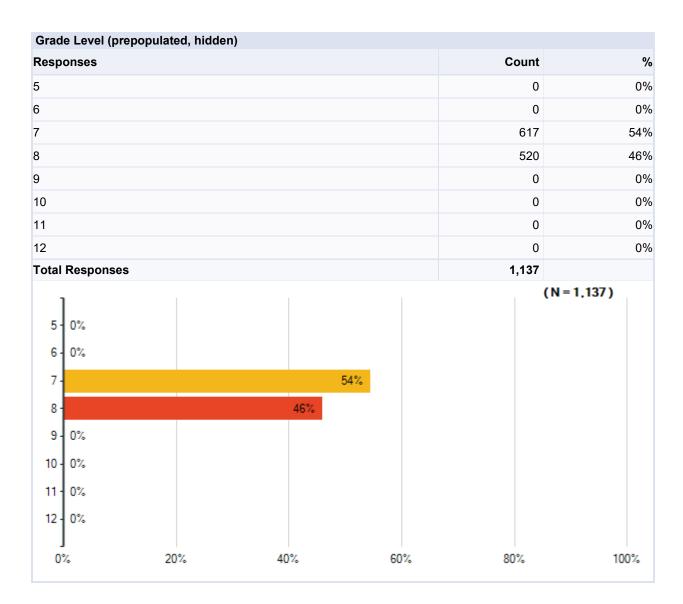
	Strongly Agree	Agree	Disagree	Strongly Disagree	Don't Know	Total Responses
\ I feel safe when I am on my	109	401	97	51	71	
school bus.	15%	55%	13%	7%	10%	729
I feel eafe while weiting at the	175	457	28	14	51	
I feel safe while waiting at the school bus stop.	24%	63%	4%	2%	7%	725
	84	286	164	144	50	
) My school bus runs on time most days.	12%	39%	23%	20%	7%	728
l feel safe who	en I am on my	school bus	15%	55%	13% 7% 10% (N=729)
l feel safe who			15%	55%		N=729) N=725)
l feel safe while wait	ing at the scho	ool bus stop	24%		7% (N=725)
l feel safe while wait	ing at the scho		24%	63%	7% (

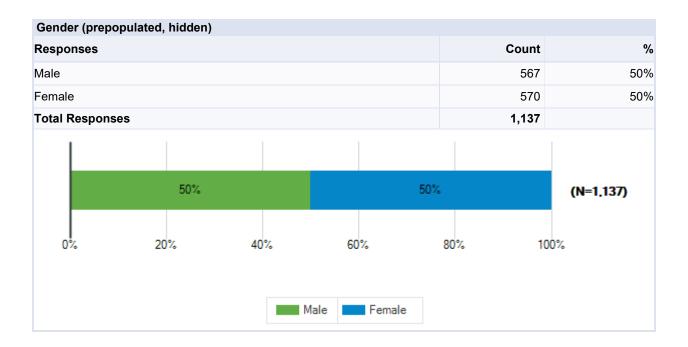


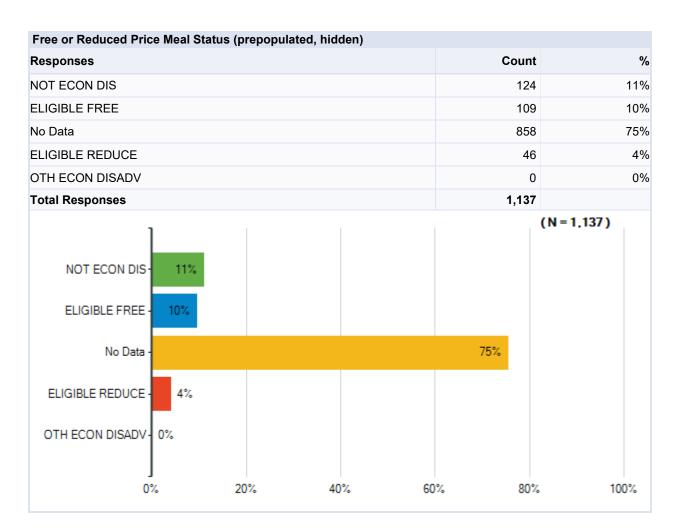


Overall Perceptions of Equity Thinking about Lamar CISD, how strongly do you agree or disagree with each of the following statements? Strongly Strongly **Total** Agree Disagree **Don't Know** Agree Disagree Responses 210 672 70 23 149 All students have equitable (a) access and opportunity to 1,124 19% 60% 6% 2% 13% succeed. 149 619 61 19 279 The district distributes (b) resources equitably to all 1,127 13% 55% 5% 2% 25% schools in the district. The campus equitably 207 615 69 18 219 represents students and (c) families of diverse 1,128 18% 55% 6% 2% 19% backgrounds. 127 535 81 25 360 (d) Curriculum materials are culturally diverse. 1,128 11% 47% 7% 2% 32% All students have equitable access and opportunity to 60% 13% (N=1,124)succeed. The district distributes resources equitably to all 25% (N=1,127) schools in the district. The campus equitably represents students and families 19% (N=1,128) of diverse backgrounds. Curriculum materials are culturally diverse. - 11% 32% (N=1,128) 0% 20% 40% 60% 80% 100% Strongly Agree Strongly Disagree Don't Know Agree Disagree

Culture and Climate Thinking about your school, how strongly do you agree or disagree with each of the following statements? Strongly Strongly Agree Disagree **Don't Know** Agree Disagree Responses 254 650 23 46 159 School leaders and staff at (a) my school are welcoming to 1,132 22% 57% 4% 2% 14% families of all cultures. School leaders and staff at 636 34 21 194 246 my school are welcoming to 1,131 families of all economic 22% 56% 3% 2% 17% backgrounds. School leaders and staff at 251 634 55 30 163 my school are welcoming to (c) families of all 1,133 22% 3% 56% 5% 14% races/ethnicities. 264 647 34 23 165 School leaders and staff at (d) my school are welcoming to 1,133 23% 57% 3% 2% 15% families of all religions. School leaders and staff at 274 644 41 21 153 my school are welcoming to 1,133 families who speak 24% 57% 4% 2% 14% languages other than English. School leaders and staff at my school are welcoming to 22% 57% 14% (N=1,132)families of all cultures. School leaders and staff at my school are welcoming to 22% 56% (N=1,131)families of all economic backgrounds. School leaders and staff at my school are welcoming to 22% 56% 14% (N=1,133)families of all races/ethnicities. School leaders and staff at my school are welcoming to 23% 57% 15% (N=1,133) families of all religions. School leaders and staff at my school are welcoming to 24% 57% (N=1,133)families who speak languages other than English. 0% 20% 40% 60% 80% 100% Strongly Agree Agree Disagree Strongly Disagree



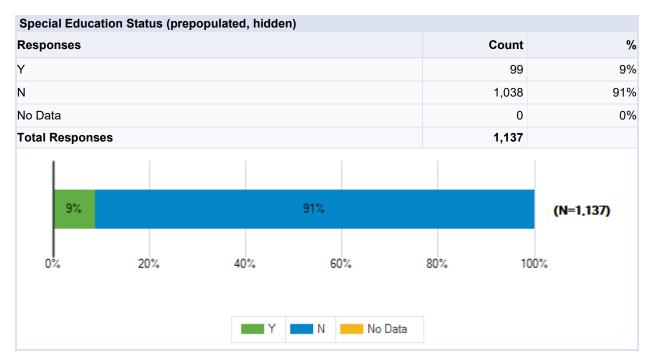


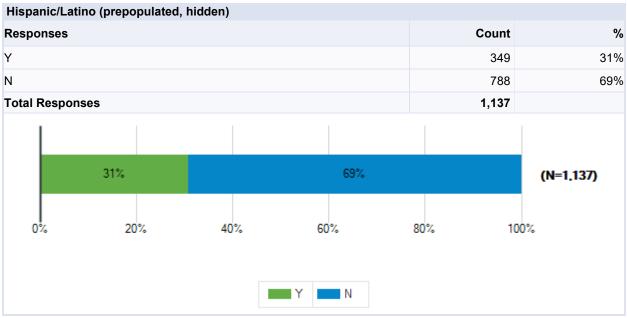


Language Spoken at Home(prepopulated, hidden) Responses	Count	%
AFRIKAANS	0	0%
AKAN	0	0%
ALBANIAN, TOSK	0	0%
AMHARIC	0	0%
ARABIC	23	2%
BALINESE	0	0%
BENGALI	1	0%
BOSNIAN	0	0%
BURMESE	1	0%
CAMBODIAN	0	0%
CANTONESE	1	0%
CEBUANO	1	0%
CHAOCHOW/TEOCHIU	0	0%
CHINESE	0	0%
CROATIAN	0	0%
CROW	0	0%
CZECH	0	0%
EFIK	1	0%
ENGLISH	844	74%
ESKIMO	0	0%
ESTONIAN	0	0%
ETHIOPIC	0	0%
EWE	0	0%
FARSI	2	0%
FINNISH	0	0%
FRENCH	4	0%
FUKIEN/HOKKIEN	0	0%
GERMAN	1	0%
GUJARATI	2	0%
HAINANESE	0	0%
HAITIAN-CREOLE	0	0%
HAKKA	0	0%
HAUSA	0	0%
HEBREW	0	0%
HINDI	1	0%
HUNGARIAN	0	0%
IBO/IGBO	7	1%

22 25 diffiate but vey for betweenes		
INDONESIAN	1	0%
ITALIAN	0	0%
JAPANESE	2	0%
KACHE	0	0%
KONKANI	0	0%
KOREAN	4	0%
KRIO	0	0%
KURDISH	1	0%
LAOTIAN	0	0%
LINGALA	0	0%
LITHUANIAN	0	0%
LUGANDA	0	0%
MALAY	0	0%
MALAYALAM	2	0%
MANDARIN	6	1%
MANDE	0	0%
MARATHI	3	0%
NATIVE AMERICAN LANGUAGES	0	0%
NEPALI	1	0%
NORWEGIAN	0	0%
No Data	0	0%
ORIYA	0	0%
OTHER LANGUAGES	2	0%
PANJABI	0	0%
PASHTO	0	0%
PILIPINO	5	0%
POLISH	2	0%
PORTUGUESE	3	0%
RUSSIAN	4	0%
SAMOAN	0	0%
SERBIAN	0	0%
SHANGHAI	0	0%
SHONA	1	0%
SIKKIMESE	0	0%
SINDHI	0	0%
SINHALESE	1	0%
SOMALI	0	0%
SOTHO	0	0%
SPANISH	176	15%
SWAHILI	1	0%
SWEDISH	0	0%

TAIWANESE/FORMOSAN/MIN NAN	0	0%
TAMIL	2	0%
TELUGU	0	0%
THAI	1	0%
TIBETAN	0	0%
TIGRINYA	0	0%
TIWA	0	0%
TURKISH	2	0%
UKRAINIAN	0	0%
URDU	4	0%
VIETNAMESE	13	1%
YORUBA	11	1%
Total Responses	1,137	





Race/Ethnicity (prepopulated, hidden)						
Responses				C	ount	%
White					699	61%
Asian					115	10%
American Indian or Alaskan Native					32	3%
Black or African American					276	24%
Native Hawaiian or Other Pacific Islander	•				15	1%
Total Responses				,	1,137	
Asian American Indian or Alaskan Native Black or African American Native Hawaiian or Other Pacific Islander	3%	24%		61%	(N:	= 1.137)
	0%	20%	40%	60%	80%	100%

